

DOWNLOAD SERVICE REPAIR MANUAL





The exceptionally compact design offers decisive advantages on narrow sites and for easy transportation.



The working width of 2.6 m is achieved with the basic screed. Step-by-step extension up to 4m is possible.



A high capacity 2.9 mhopp er width, 5 tonne material capacity and adjustable push rollers ensure problem free truck loading.




Lockable metal operator stations secure your machine against vandalism and unauthorised operation.

BOMAG mini pavers BF 222 C and BF 223 C

The BOMA G asphalt equipment series has been significantly widened by the addition of road pavers and milling machines.

You can choose the best road paver to suit your needs from amongst 8 machines ranging from 5 t to 20 t.

We offer a wide range of machines and types of equipment from the flexible BF 222 C pavement paver up to the high-performance BF 691 C paver. The BF 222 C and the BF 223 C are mini pavers with an operating weight of about 5 t and an exceptionally compact design. These machines are particularly economical when usedfor constructing and maintaining cycle and footpaths, as well as for landscaping and smaller scale construction and repair work.



The main operating panel on the BF 223 C with electric screed heating.

The economical solution for small contracts

Do you prefer low-maintenance, electric screed heating or tried and tested gas-powered heating? The choice is yours.

This is why we offer you two mini-paver models which otherwise share the same design. On the one hand, there is the BF222 C with gas screed and a lay down width of 500 mm to 3200 mm. On the other hand, as an alternative to the gas screed, there is the BF223 C with a higher level of basic engine power, electric generator and an electrically heated screed. With the BF 223 C, mat widths of 500 mm to 4000 mm can be achieved.

All operating and servicing controls on these BOMAG pavers are simply and robustly designed to suit tough conditions. This simplifies everyday work with the machine and reduces familiarisation time, e.g. for hired equipment.





Witha fully folding opera tor's platform, the screed can work "against the wall", e.g. in workshops and multi-storey car parks.



Together with the screed, the operator's platform can also be adjusted to site conditions with laterally shifting consoles.



200 mm wide, screwed-on rubber floor plates reliably transfer forces even on loose subbases.



The truck push rollers are raised with the hopper wings b save space; they can be adjusted to the size of truck.

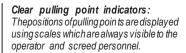
An overview of the BF 222 C and BF 223 C The construction professionals for small sites

Large hopper volume

Be on the safe side with a 2.8 m² (5 tonne) capacity hopper and 2.9 m delivery width. The hopper wings can be opened and closed separately.

SOMISIG

Maximum cooling capacity: The built-in cooling capacity offers reassuring power reserves for daily use.



Generous engine power:

These tried and tested engines are in use worldwide and offer sufficient power and pulling force with maximum placing width. In contrast to the BF222 C with gas screed, the engine power was increased for electrically heating the BF223 C screed.

> Adjustable truck push rollers: The wide rollers can be easily adjusted to different truck sizes. On narrow sites, the rollers can be automatically pivoted up with the hopper wings.

> > Maximu m traction: Wide rubber floor plates give high transfer of forces and also increase lateral machine stability.

> > > **Screwed-on floor plates:** The floor plates are bolted on and can be individually and quickly replaced if the rubber pad is damaged.

High travel speed:

1st gear: 0-29 m/min (working range). 2nd gear 0-68 m/min (travel range). Makes it easier to transfer the machine quickly on-site.

B = 223



 Lay down
 widths of 0.5 m to 4 m:

 BF 222 C:
 Gas screed with 1.4 m – 2.6 m

 0.5 m with reduction plates

BF 223 C:

Expansion to 3.2 m Electric screed with 1.4 m–2.6 m 0.5 m with reduction plates Expansion to 3.3 m or 4.0 m

Accurate levelling:

Choose from several systems. In addition to the standard solution of mechanical or ultrasonic sensors other levelling systems may be used without difficulty.



The operator's platform offers a secure, obstacle-free working place. The walk board can be adjusted to the screed width.



Particularly advantageous on narrow construction sites: the side plates can be adjusted from behind as well using the offset crank handle.



Free-positioning side-mounted metal operator stations with individually replaceable controls.



The entire walk board can be folded to save space using a handle and can be locked with a locking bolt.

Screeds and screed extensions

Screeds

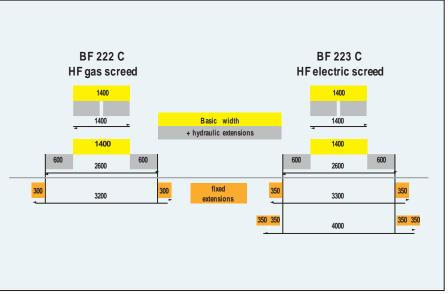
Two different screeds are available for pavers BF 222 C and BF 223 C. The BF 222 C is equipped with the well-known and proven HF gas screed, whereas we are offering the BF 223 C with the newly developed HF electric screed.

Screed extension


Mat widths of up to 4.0 m can be achieved using screed extensions.

This significantly expands the application options of our mini paver - an additional, larger paveris no longer required on many sites.

- BF222 C with HFscreed: Screed with GAS heating Basic width 1.4 – 2.6 m
 3.2 m screed extension
 0.5 m reduction plates
- BF 223 C with HF screed: Screed with ELECTRIC heating Basic width 1.4 – 2.6 m
 3.3 m screed extension
 4.0 m screed extension
 0.5 m reduction plates



Variable screed width with different extensions for maximum productivity.



Thebasic screedisof robust design to take extensions of up to 4 m without difficulty.



The auger canbe adjusted in height mechanicallyalso hydraulically, on request.

Servicing/Maintenance

Simple servicing saves time and money

The BF222 C and BF223 C are constructed for the easiest access to servicing points. There are no hard to reach maintenance areas. All flaps and doors are dimensioned to be as large as possible and can be opened wide. The individual components are directly within reach. This reduces to a minimum the risk of downtimes or damage to engines and hydraulics.

The advantages of the BOMAG road paver

- Simple operation: The BOMAG operating concept meets the requirements of modern job sites. Only robust mechanical controls are used – no foils, no sub-menu structures.
- Easy repair work: with standard mechanical switches, repair work on site is simplified and time spent on repairs is shortened. This keeps costs and downtimes low.
- Worldwide BOMAG sales & marketing.
- Worldwide BOMAG service network.
- Worldwide BOMAG spare parts supply.



The engine compartment is accessible from three sides. This shows the generously dimensioned cooler.



Easily accessible central hydraulics – pumps, valves, connections, etc. are all immediately to hand.



The main control panel with robust easy to change switches.



The fuse box-well protected yet readily accessible.



Bolt-on rubberfloor plates – this increases traction, is kinder to kerbs and simplifies maintenance.



Themachine control system is easy to reach in a central, enclosed control cabinet.

Standard/Options

Basic machines BF 222 C / BF 223 C:

- Tracked paver BF222 C, with HF gas screed 1.4 - 2.6 m.
- Tracked paver BF 223 C, with HF electric screed 1.4 - 2.6 m.

Standard BF 222 C:

- Diesel engine, 3 cylinders, 24.4 kW.
- Individual control of hopper wings.
- Adjustable truck bumper rollers.
- · Reversible scraper belt, electromechanically controlled.
- 2 reversible augers made from GG Cr12 casting, electromechanically controlled.
- Mechanical auger height adjustment.
- · Mechanical walk board adjustment.
- Vibration setting (960 3600 rpm).
- · Gas heated HF hydraulic screed with 1.4 - 2.6 m placing width.
- Fully automated screed heating (gas heating).
- · Crawler track with PLC travel, control and braking system.
- 1 working speed range, 1 fast travel speed range.
- · 200 mm floor plates with rubber pad, individually bolted.

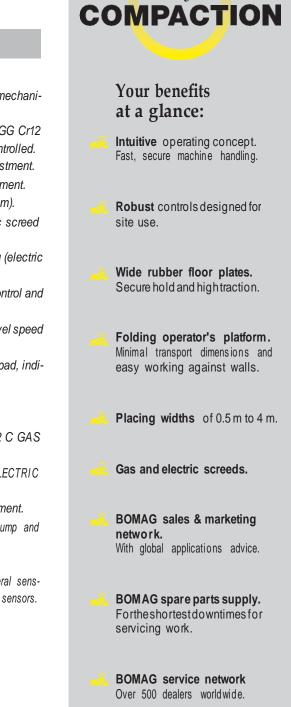
Standard BF 223 C:

- Diesel engine, 4 cylinders, 37.3 kW.
- Individual control of hopper wings.
- Adjustable truck bumper rollers.

- · Reversible scraper belt, electromechanicallv controlled.
- 2 reversible augers made from GG Cr12 casting, electromechanically controlled.
- Mechanical auger height adjustment.
- Mechanical walk board adjustment.
- Vibration setting (960-3600 rpm).
- · Electrically heated HF hydraulic screed with 1.4 - 2.6 m placing width.
- · Fully automated screed heating (electric heating).
- Crawler track with PLC travel, control and braking system.
- 1 working speed range, 1 fast travel speed range.
- · 200 mm floor plates with rubber pad, individually bolted.

Options:

- Screed extensions for BF 222 C GAS screed: 3200 mm.
- Screed extensions for BF 223 C ELECTRIC screed: 3300 mm, 4000 mm.
- Hydraulic auger height adjustment.
- · Cleaning system with hose reel, pump and tank.
- Reduction pads 500 mm.
- · Levelling systems: Height and lateral sensing with ultrasound or mechanical sensors.



Best for

The machines illustrated may show optional equipment which can be supplied at additional cost. Specifications may change without notice.

- Head Office/Hauntsitz: BOMAG, Hellerwald, 56154, Boppard, GERMANY, Tel.: +49, 6742, 100-0, Fax: +49, 6742, 309), e-mail: info@bomag.com, www.bomag.com, BOMAG (BANADA), INC, 3455, Semeny K. Out, Mssissaug, Oritanio LSC 4P), CANADA, Tel.: +43, 1, 690,400, Fax: +43, 1690,402,0, e-mail: canadi@bomag.com BOMAG (CANADA), INC, 3455, Semeny K. Out, Mssissaug, Oritanio LSC 4P), CANADA, Tel.: +43, 1, 690,400, Fax: +13, 900,361, 9852, e-mail: canadi@bomag.com BOMAG (CANADA), INC, 3455, Semeny K. Out, Mssissaug, Oritanio LSC 4P), CANADA, Tel.: +46, 21, 33, 655, Fax: +46, 21, 335, 5506, e-mail: canadi@bomag.com BOMA (CANADA), INC, 3455, Semeny K. Out, Mssissaug, Oritanio LSC 4P), CANADA, Tel.: +66, 21, 33, 655, Fax: +68, 21, 335, 5506, e-mail: canadi@bomag.com BOMA (Scholl, Chornelen, Competense), those the semeny for the + www.bomag.com + www.bomag.com + www.bomag.com

www.bomag.om +



04/07 PRE 107 401