#### 9400, 9500, and 9600 Combines Repairs

# DOWNLOAD SERVICE MANUAL

Then back to the site.

At the bottom of the page,

## Then get more free information

John Deere 9500 Repair Manual Download in the technological know-how of archaeology. The man or woman sorts of excavation are regarded simply as digs to people who participate in, with this being an over literal description of the technique used. An excavation issues itself with a particular archaeological web page or associated collection of web sites, and can be carried on over a amount of years, thinking about that the paintings can normally instances typically be of a seasonal nature. John Deere 9500 Repair Manual Download

Inside of the enterprise of excavation, many lots greater strategies can be utilized, with each unmarried dig acquiring its very own precise traits which could necessitate variations of technique. Methods and different sensible problems do not permit archaeologists to carryout excavations each time and anyplace they choose, as many regarded web sites have additionally been intentionally left on my own and non excavated.

At first, excavation requires the eliminating any topsoil this is found with the aid of using an excavator machine. What is dug up can be reviewed with the aid of using a metallic detector for

#### Introduction

#### **FOREWORD**

This manual is written for an experienced technician. Essential tools required in performing certain service work are identified in this manual and are recommended for use.

Live with safety: Read the safety messages in the introduction of this manual and the cautions presented throughout the text of the manual.



This is the safety-alert symbol. When you see this symbol on the machine or in this manual, be alert to the potential for personal injury.

Technical manuals are divided in two parts: repair and operation and tests. Repair sections tell how to repair the components. Operation and tests sections help you identify the majority of routine failures quickly. Information is organized in groups for the various components requiring service instruction. At the beginning of each group are summary listings of all applicable essential tools, service equipment and tools, other materials needed to do the job, service parts kits, specifications, wear tolerances, and torque values.

Technical Manuals are concise guides for specific machines. They are on-the-job guides containing only the vital information needed for diagnosis, analysis, testing, and repair.

Fundamental service information is available from other sources covering basic theory of operation, fundamentals of troubleshooting, general maintenance, and basic type of failures and their causes.

DX,TMIFC -19-22MAY92

#### **Contents**

#### **SECTION 10—GENERAL** Group 20—Hydraulic Cylinders Group 05—Safety Group 25-Motors Group 10—Identification Number Location Group 30—Accumulator Group 15—Specifications Group 35-Reel/Belt Pickup Pump Drive Group 20—Tune Up and Adjustment Group 25—Fuels and Lubricants **SECTION 80—SEPARATOR SHELL** Group 05—Gull Wing Doors **SECTION 20—ENGINE** Group 05—Remove and Install Engine SECTION 90—OPERATOR STATION REPAIR Group 10—Cooling System Group 05—Air Conditioning System (R-12)—Type Group 15—Lower Engine Repair Group 10—Air Conditioning System SECTION 30—FUEL AND AIR REPAIR (R134A)—Type B Group 05-Air Intake System Group 15—System Components Group 10—Diesel Fuel System Group 20—Cab **SECTION 40—ELECTRICAL SYSTEM SECTION 110—FEEDER HOUSE REPAIR** Group 05—Components Group 05—Feeder House/Conveyor Group 10—Bulbs and Switches Group 10—Feeder House Conveyor Drum Group 15—Batteries Group 15—Conveyor Shaft and Slip Clutch Group 20—Harness and Connector Repair Group 20—Feeder House Drives and Reverser Group 25—Gauges and Monitors Gear Case Group 30—Wiper and Radio Group 25—CONTOUR MASTER Platform Group 35—Alternator Driveshafts Group 40—Starting Motor Group 30—CONTOUR MASTER Tilt Cylinder Group 45—Electrical Engine Control Group 35—CONTOUR MASTER Tilt Frame Group 40—CONTOUR MASTER Feeder House **SECTION 50—POWER TRAIN REPAIR** Group 05—Transmission and Differential **SECTION 120—SEPARATOR** Group 10—Ring and Pinion Final Drive Group 05—Separator Repair Group 15—Planetary Final Drive Group 10—Cylinder Drives Group 20—Hydrostatic System Group 15—Straw Walkers and Crankshafts Group 25—Cam Lobe Motor Group 20—Straw Chopper, Straw Spreader and Group 30—Tires and Wheels Chaff Spreader Group 25—Shoe Supply Augers, Cleaning Fan and Chaffer and Sieve Frame SECTION 60—Power Steering and Brakes Group 30—Tailings Elevator and Augers Group 05—Steering Group 35—Primary Countershaft Gearcase Group 10—Brakes Group 40—Header Electromagnetic Clutch **SECTION 70—HYDRAULIC REPAIR** Group 05—Hydraulic Reservoir Group 10—Hydraulic Pumps Group 15—Hydraulic Valves Continued on next page

All information, illustrations and specifications in this manual are based on the latest information available at the time of publication. The right is reserved to make changes at any time without notice.

i

TM1401-19-28JUL97

COPYRIGHT© 1997
DEERE & COMPANY
Moline, Illinois
All rights reserved
A John Deere ILLUSTRUCTION™ Manual
Previous Editions
Copyright 1994, 1992, 1989, 1988 Deere & Company

10

20

30

40

50

60

70

80

90

110

ii

# 20 30 50

9

110

SECTION	130—GRAIN	TANK AN	D UNLOADING	ì	
SYSTEM REPAIR					

Group 05—Grain Tank Cross Augers

Group 10—Unloading Auger System Drives

Group 15—Vertical Unloading Auger and Lower Gearcase

Group 20—Horizontal Unloading Auger and Gearcase

Group 25—Upper Clean Grain Elevator

Group 30—Grain Tank and Extensions

Group 35—Clean Grain Elevator and Loading Auger Gear Case

#### SECTION 140—ENGINE GEARCASE AND CONTROL VALVE REPAIR

Group 05—Engine Gearcase and Valve

#### SECTION 160—DIAL-A-MATIC HEADER HEIGHT CONTROL

Group 05—Dial-A-Matic Header Height Control

Index

## Section 10 GENERAL 10


#### **Contents**

Page		Page
<b>Group 05—Safety</b> 10-05-1	Engine Coolant	10-25-3
Group 10—Identification Number Location Combine Identification Number	Liquid Coolant Conditioner	10-25-3 10-25-4 10-25-7 10-25-7 10-25-8 10-25-8
Group 15—Specifications  Specifications—9400 Combines		
Group 20—Tune Up and Adjustment Tune-Up and Adjustment		
Group 25—Fuels and Lubricants Diesel Fuel		

#### RECOGNIZE SAFETY INFORMATION

This is the safety-alert symbol. When you see this symbol on your machine or in this manual, be alert to the potential for personal injury.

Follow recommended precautions and safe operating practices.



DX,ALERT -19-03MAR93

#### **UNDERSTAND SIGNAL WORDS**

A signal word—DANGER, WARNING, or CAUTION—is used with the safety-alert symbol. DANGER identifies the most serious hazards.

DANGER or WARNING safety signs are located near specific hazards. General precautions are listed on CAUTION safety signs. CAUTION also calls attention to safety messages in this manual.

#### **A DANGER**

**A WARNING** 

**ACAUTION** 

DX,SIGNAL -19-03MAR93

TS1

#### HANDLE FLUIDS SAFELY—AVOID FIRES

When you work around fuel, do not smoke or work near heaters or other fire hazards.

Store flammable fluids away from fire hazards. Do not incinerate or puncture pressurized containers.

Make sure machine is clean of trash, grease, and debris.

Do not store oily rags; they can ignite and burn spontaneously.



DX,FLAME

-19-04JUN90

#### PREVENT BATTERY EXPLOSIONS

Keep sparks, lighted matches, and open flame away from the top of battery. Battery gas can explode.

Never check battery charge by placing a metal object across the posts. Use a volt-meter or hydrometer.

Do not charge a frozen battery; it may explode. Warm battery to 16°C (60°F).




#### PREPARE FOR EMERGENCIES

Be prepared if a fire starts.

Keep a first aid kit and fire extinguisher handy.

Keep emergency numbers for doctors, ambulance service, hospital, and fire department near your telephone.



DX,FIRE2

-19-03MAR93

stray unearths however except the excavation web page has persevered to be untouched for a prolonged duration of time, there's a tiny layer of present day fabric at the floor this is of constrained archaeological interest.

In farm areas, any form of archaeological attributes need to be apparent underneath the floor. With city areas, they'll be thick layers of human deposits and simplest the uppermost may be seen to the bare eye. With both case, the first actual project is drawing a scaled web page plan which could display the rims of the excavation. This approach may be composed the usage of tape measures, or as it is greater not unusualplace those days, an digital general station. A grid is normally set up, to divide the web page.

Excavation is moreover beneficial for digging out homes and ditchs. When clearing dust out for roads or sub divisions, excavation is what looks after matters. Even aleven though there are some means, the time period excavation is used each time that the earth or dust is disturbed. Heavy equipment is likewise very not unusualplace with excavation, consisting of excavator machines or backhoes. Excavating crews run the system and dig up soil and rocks for regardless of the cause can be. Excavator machines are the maximum normally used equipment, as they could flow some of dust in a touch little bit of time.

Anytime you're collaborating in excavation, you need to continually use clever practices and be safe. If you intend to get down right into a hollow or trench, you need to continually use a trench box. Even aleven though the hollow won't be that deep, excavation web sites can regularly give way and at that point - matters are very risky and probably even deadly. For digging up uncommon artifacts or installing homes or roads, excavation is a few aspect that has been round for years and years. There can be lots to discover with excavation, as you will want to discover the satisfactory manner to run an excavator machine, shoot grade, and simply a way to nicely dig holes and ditchs in order that they might not give way.

volvo

volvo dealer near me

front end loader

excavator contracts

pay loader

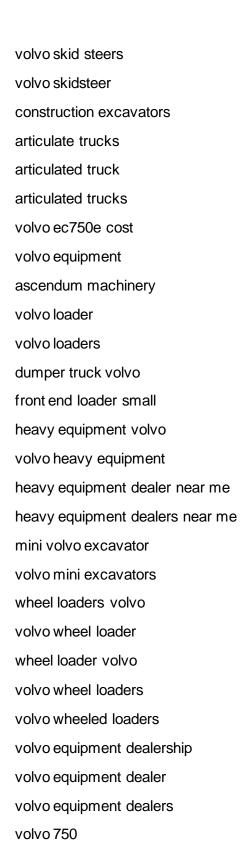
conexpo

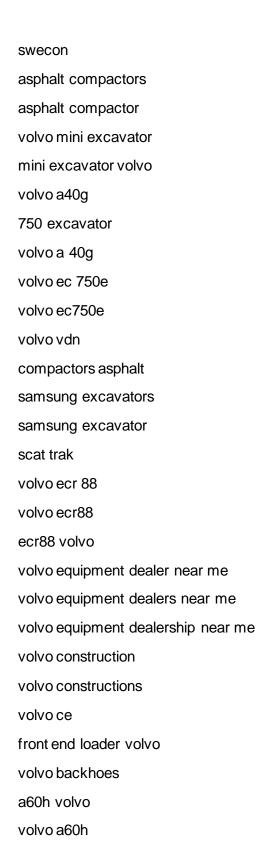
volvo finance

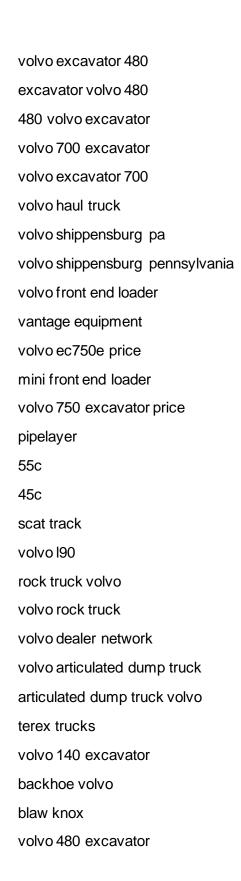
volvo log

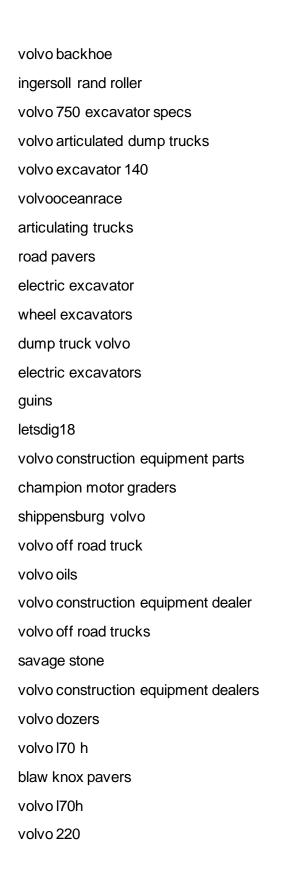
volvo financial services

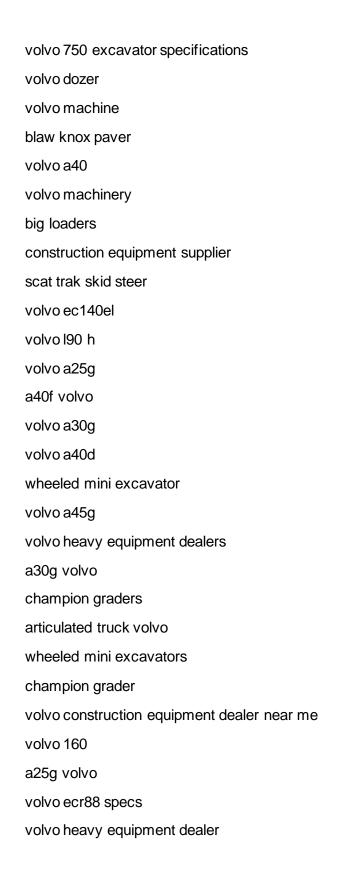


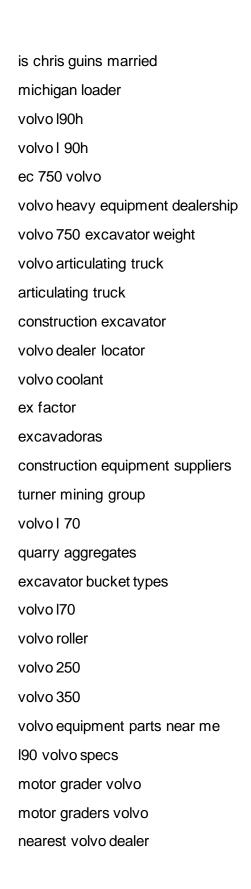














volvo construction equipment usa volvo l60 h volvo shippensburg volvo grader conexpo las vegas volvo articulated trucks graders mini front end loaders pacwest machinery hwy equipment pipelayers front end loaders equipment dealer near me volvo dump truck equipment dealerships romco equipment equipment dealers near me doosan mega 300v doosan mega 300v specs doosan mega 300-v doosan mega 300v pdf doosan dx480lc doosan dx480lc excavator экскаватор doosan dx 480 lca

doosan dx480lca

### Thank you very much

# DOWNLOAD SERVICE MANUAL

Then back to the site.

free add to card.

Then get more free information

- 1. <a href="https://www.heavymachineryequipment.com/downloads/john-deere-jd760a-scraper-workshop-repair-manual/">https://www.heavymachineryequipment.com/downloads/john-deere-jd760a-scraper-workshop-repair-manual/</a>
- 2. <a href="https://www.heavymachineryequipment.com/downloads/komatsu-d85c-12-workshop-service-repair-manual-download/">https://www.heavymachineryequipment.com/downloads/komatsu-d85c-12-workshop-service-repair-manual-download/</a>
- 3. <a href="https://www.heavymachineryequipment.com/downloads/komatsu-pc290lc-6k-pc290nlc-6k-hydraulic-excavator-service-manual/">https://www.heavymachineryequipment.com/downloads/komatsu-pc290lc-6k-pc290nlc-6k-hydraulic-excavator-service-manual/</a>
- 4. <a href="https://www.heavymachineryequipment.com/downloads/john-deere-jd760-elevating-scraper-service-repair-manual-sm2076/">https://www.heavymachineryequipment.com/downloads/john-deere-jd760-elevating-scraper-service-repair-manual-sm2076/</a>
- 5. https://www.heavymachineryeq.uipment.com/downloads/john-deere-jd760-tractor-service-manual/
- 6. <a href="https://www.heavymachineryequipment.com/downloads/john-deere-jd760-tractor-service-repair-manual/">https://www.heavymachineryequipment.com/downloads/john-deere-jd760-tractor-service-repair-manual/</a>

- 7. <a href="https://www.heavymachineryequipment.com/jhon-deere-john-deere-5010-i-tractor-service-repair-manual/">https://www.heavymachineryequipment.com/jhon-deere-john-deere-5010-i-tractor-service-repair-manual/</a>
- 8. <a href="https://www.heavymachineryequipment.com/forklift/yale-a910-gc040-070vx-glc040-070vx-glc055svx-forklift-service-repair-manual/">https://www.heavymachineryequipment.com/forklift/yale-a910-gc040-070vx-glc040-070vx-glc055svx-forklift-service-repair-manual/</a>
- 9. <a href="https://www.heavymachineryequipment.com/jhon-deere/john-deere-50-60-70-series-tractor-service-repair-manual/">https://www.heavymachineryequipment.com/jhon-deere/john-deere-50-60-70-series-tractor-service-repair-manual/</a>
- 10. <a href="https://www.heavymachineryequipment.com/forklift/nichiyu-fb10p-300p-fb14p-300p-fb15p-300p-fb15p-300p-fb15p-300p-fb16p-500p-fb16p-500p-fb16p-500p-fb16p-500p-fb16p-500p-fb16p-500p-fb16p-500p-fb16p-500p-fb16p-5
- 11. https://www.heavymachineryequipment.com/downloads/john-deere-2140-tractor-service-manual/
- 12. <a href="https://www.heavymachineryequipment.com/downloads/john-deere-5220-5320-5420-5520-tractor-operation-manual/">https://www.heavymachineryequipment.com/downloads/john-deere-5220-5320-5420-5520-tractor-operation-manual/</a>
- 13. <a href="https://www.heavymachineryequipment.com/downloads/john-deere-5220-5320-5420-5520-tractor-service-repair-manual/">https://www.heavymachineryequipment.com/downloads/john-deere-5220-5320-5420-5520-tractor-service-repair-manual/</a>
- 14. <a href="https://www.heavymachineryequipment.com/downloads/john-deere-compact-utility-tractor-990-tm-1848-service-manual/">https://www.heavymachineryequipment.com/downloads/john-deere-compact-utility-tractor-990-tm-1848-service-manual/</a>
- 15. <a href="https://www.heavymachineryequipment.com/downloads/john-deere-5105-5205-tractor-service-repair-manual/">https://www.heavymachineryequipment.com/downloads/john-deere-5105-5205-tractor-service-repair-manual/</a>
- 16. <a href="https://www.heavymachineryequipment.com/downloads/john-deere-4100-compact-utility-tractor-service-repair-manual/">https://www.heavymachineryequipment.com/downloads/john-deere-4100-compact-utility-tractor-service-repair-manual/</a>
- 17. <a href="https://www.heavymachineryequipment.com/downloads/john-deere-gt242-gt262-gt275-lawn-mower-service-repair-manual/">https://www.heavymachineryequipment.com/downloads/john-deere-gt242-gt262-gt275-lawn-mower-service-repair-manual/</a>
- 18. <a href="https://www.heavymachineryequipment.com/downloads/john-deere-2048hv-2254hv-sabre-garden-tractors-operators-manual/">https://www.heavymachineryequipment.com/downloads/john-deere-2048hv-2254hv-sabre-garden-tractors-operators-manual/</a>
- 19. <a href="https://www.heavymachineryequipment.com/downloads/john-deere-sabre-2048hv-2254hv-2554hv-garden-tractors-service-manual/">https://www.heavymachineryequipment.com/downloads/john-deere-sabre-2048hv-2254hv-2554hv-garden-tractors-service-manual/</a>
- 20. <a href="https://www.heavymachineryequipment.com/downloads/john-deere-316-318-420-lawn-garden-service-repair-manual/">https://www.heavymachineryequipment.com/downloads/john-deere-316-318-420-lawn-garden-service-repair-manual/</a>
- 21. <a href="https://www.heavymachineryequipment.com/downloads/john-deere-130-160-165-175-180-185-lawn-garden-tractor-service-repair-manual/">https://www.heavymachineryequipment.com/downloads/john-deere-130-160-165-175-180-185-lawn-garden-tractor-service-repair-manual/</a>
- 22. <a href="https://www.heavymachineryequipment.com/downloads/john-deere-lt133-lt155-lt166-lawn-garden-tractor-service-manual/">https://www.heavymachineryequipment.com/downloads/john-deere-lt133-lt155-lt166-lawn-garden-tractor-service-manual/</a>
- 23. <a href="https://www.heavymachineryequipment.com/downloads/john-deere-5210-5310-5410-5510-tractor-service-repair-manual/">https://www.heavymachineryequipment.com/downloads/john-deere-5210-5310-5410-5510-tractor-service-repair-manual/</a>
- 24. <a href="https://www.heavymachineryequipment.com/downloads/john-deere-scotts-s1642-s1742-s2046-s2546-lawn-tractor-repair-manual/">https://www.heavymachineryequipment.com/downloads/john-deere-scotts-s1642-s1742-s2046-s2546-lawn-tractor-repair-manual/</a>
- 25. <a href="https://www.heavymachineryequipment.com/downloads/john-deere-7520-tractor-service-repair-manual/">https://www.heavymachineryequipment.com/downloads/john-deere-7520-tractor-service-repair-manual/</a>

- 26. <a href="https://www.heavymachineryequipment.com/downloads/john-deere-8430-8630-tractor-repair-technical-manual/">https://www.heavymachineryequipment.com/downloads/john-deere-8430-8630-tractor-repair-technical-manual/</a>
- 27. <a href="https://www.heavymachineryequipment.com/bobcat-parts/bobcat-t250-turbo-operation-maintenance-manual/">https://www.heavymachineryequipment.com/bobcat-parts/bobcat-t250-turbo-operation-maintenance-manual/</a>
- 28. <a href="https://www.heavymachineryequipment.com/downloads/john-deere-5200-5300-5400-5500-service-repair-manual/">https://www.heavymachineryequipment.com/downloads/john-deere-5200-5300-5400-5500-service-repair-manual/</a>
- 29. <a href="https://www.heavymachineryequipment.com/downloads/john-deere-2320-2420-utility-tractor-service-repair-manual/">https://www.heavymachineryequipment.com/downloads/john-deere-2320-2420-utility-tractor-service-repair-manual/</a>
- 30. <a href="https://www.heavymachineryequipment.com/downloads/john-deere-200cs-230cs-300cs-550cs-service-repair-manual/">https://www.heavymachineryequipment.com/downloads/john-deere-200cs-230cs-300cs-550cs-service-repair-manual/</a>
- 31. <a href="https://www.heavymachineryequipment.com/downloads/john-deere-200-sprayer-service-repair-manual/">https://www.heavymachineryequipment.com/downloads/john-deere-200-sprayer-service-repair-manual/</a>
- 32. <a href="https://www.heavymachineryequipment.com/downloads/john-deere-2010-crawler-tractor-repair-service-manual/">https://www.heavymachineryequipment.com/downloads/john-deere-2010-crawler-tractor-repair-service-manual/</a>
- 33. <a href="https://www.heavymachineryequipment.com/downloads/john-deere-2000-series-2010-service-manual-for-tractors/">https://www.heavymachineryequipment.com/downloads/john-deere-2000-series-2010-service-manual-for-tractors/</a>
- 34. <a href="https://www.heavymachineryequipment.com/downloads/john-deere-200-and-900-cutting-platforms-service-repair-manual/">https://www.heavymachineryequipment.com/downloads/john-deere-200-and-900-cutting-platforms-service-repair-manual/</a>
- 35. <a href="https://www.heavymachineryequipment.com/downloads/john-deere-ltr155-ltr166-ltr180-lawn-tractors-technical-manual/">https://www.heavymachineryequipment.com/downloads/john-deere-ltr155-ltr166-ltr180-lawn-tractors-technical-manual/</a>
- 36. <a href="https://www.heavymachineryequipment.com/downloads/john-deere-200-synchronous-thinner-service-repair-manual/">https://www.heavymachineryequipment.com/downloads/john-deere-200-synchronous-thinner-service-repair-manual/</a>
- 37. <a href="https://www.heavymachineryequipment.com/downloads/john-deere-200-208-210-212-214-216-tractors-service-repair-manual/">https://www.heavymachineryequipment.com/downloads/john-deere-200-208-210-212-214-216-tractors-service-repair-manual/</a>
- 38. <a href="https://www.heavymachineryequipment.com/downloads/john-deere-1100-and-1150-outboard-planetary-axles-repair-manual/">https://www.heavymachineryequipment.com/downloads/john-deere-1100-and-1150-outboard-planetary-axles-repair-manual/</a>
- 39. <a href="https://www.heavymachineryequipment.com/downloads/john-deere-la130-la140-la150-lawn-tractor-service-repair-manual/">https://www.heavymachineryequipment.com/downloads/john-deere-la130-la140-la150-lawn-tractor-service-repair-manual/</a>
- 40. <a href="https://www.heavymachineryequipment.com/downloads/john-deere-300-series-oem-engine-service-repair-manual/">https://www.heavymachineryequipment.com/downloads/john-deere-300-series-oem-engine-service-repair-manual/</a>
- 41. <a href="https://www.heavymachineryequipment.com/downloads/john-deere-4030-tractor-repair-technical-manual/">https://www.heavymachineryequipment.com/downloads/john-deere-4030-tractor-repair-technical-manual/</a>
- 42. <a href="https://www.heavymachineryequipment.com/downloads/john-deere-4200-4300-4400-tractor-service-repair-manual/">https://www.heavymachineryequipment.com/downloads/john-deere-4200-4300-4400-tractor-service-repair-manual/</a>
- 43. <a href="https://www.heavymachineryequipment.com/downloads/john-deere-450c-crawler-dozer-repair-service-manual/">https://www.heavymachineryequipment.com/downloads/john-deere-450c-crawler-dozer-repair-service-manual/</a>
- 44. <a href="https://www.heavymachineryequipment.com/downloads/john-deere-4210-4310-4410-compact-tractor-service-repair-manual/">https://www.heavymachineryequipment.com/downloads/john-deere-4210-4310-4410-compact-tractor-service-repair-manual/</a>

- 45. <a href="https://www.heavymachineryequipment.com/downloads/john-deere-335-375-385-435-and-535-round-balers-service-manual/">https://www.heavymachineryequipment.com/downloads/john-deere-335-375-385-435-and-535-round-balers-service-manual/</a>
- 46. <a href="https://www.heavymachineryequipment.com/downloads/john-deere-550-crawler-dozer-service-repair-manual/">https://www.heavymachineryequipment.com/downloads/john-deere-550-crawler-dozer-service-repair-manual/</a>
- 47. <a href="https://www.heavymachineryequipment.com/downloads/john-deere-210c-310c-315c-backhoe-loader-service-repair-manual/">https://www.heavymachineryequipment.com/downloads/john-deere-210c-310c-315c-backhoe-loader-service-repair-manual/</a>
- 48. <a href="https://www.heavymachineryequipment.com/downloads/john-deere-310a-and-310b-backhoe-loader-service-repair-manual/">https://www.heavymachineryequipment.com/downloads/john-deere-310a-and-310b-backhoe-loader-service-repair-manual/</a>
- 49. <a href="https://www.heavymachineryequipment.com/downloads/john-deere-amt600-amt622-and-amt626-aervice-manual/">https://www.heavymachineryequipment.com/downloads/john-deere-amt600-amt622-and-amt626-aervice-manual/</a>
- 50. <a href="https://www.heavymachineryequipment.com/downloads/john-deere-xuv-620i-gator-utility-vehicle-repair-service-manual/">https://www.heavymachineryequipment.com/downloads/john-deere-xuv-620i-gator-utility-vehicle-repair-service-manual/</a>
- 51. <a href="https://www.heavymachineryequipment.com/downloads/john-deere-4020-row-crop-tractor-repair-technical-manual/">https://www.heavymachineryequipment.com/downloads/john-deere-4020-row-crop-tractor-repair-technical-manual/</a>
- 52. <a href="https://www.heavymachineryequipment.com/downloads/john-deere-240-245-260-265-285-320-lawn-garden-service-repair-manual/">https://www.heavymachineryequipment.com/downloads/john-deere-240-245-260-265-285-320-lawn-garden-service-repair-manual/</a>
- 53. <a href="https://www.heavymachineryequipment.com/downloads/john-deere-rx63-rx73-rx75-sx75-rx95-sx95-riding-mowers-service-repair-manual/">https://www.heavymachineryequipment.com/downloads/john-deere-rx63-rx73-rx75-sx75-rx95-sx95-riding-mowers-service-repair-manual/</a>
- 54. <a href="https://www.heavymachineryequipment.com/downloads/john-deere-670-770-790-870-970-1070-utility-tractor-service-repair-manual/">https://www.heavymachineryequipment.com/downloads/john-deere-670-770-790-870-970-1070-utility-tractor-service-repair-manual/</a>
- 55. <a href="https://www.heavymachineryequipment.com/downloads/john-deere-9400-9500-9600-combines-diagnosistechnical-manual/">https://www.heavymachineryequipment.com/downloads/john-deere-9400-9500-9600-combines-diagnosistechnical-manual/</a>
- 56. <a href="https://www.heavymachineryequipment.com/downloads/john-deere-4940-self-propelled-sprayers-diagnostic-service-manual-tm113519/">https://www.heavymachineryequipment.com/downloads/john-deere-4940-self-propelled-sprayers-diagnostic-service-manual-tm113519/</a>
- 57. <a href="https://www.heavymachineryequipment.com/downloads/john-deere-4940-self-propelled-sprayers-diagnostic-service-manual/">https://www.heavymachineryequipment.com/downloads/john-deere-4940-self-propelled-sprayers-diagnostic-service-manual/</a>
- 58. <a href="https://www.heavymachineryequipment.com/downloads/john-deere-1166-1169h-1174-1177-1177-service-repair-manual-download/">https://www.heavymachineryequipment.com/downloads/john-deere-1166-1169h-1174-1177-1177-service-repair-manual-download/</a>
- 59. <a href="https://www.heavymachineryequipment.com/jhon-deere-john-deere-2054-2056-2058-2064-2066-service-repair-manual/">https://www.heavymachineryequipment.com/jhon-deere-john-deere-2054-2056-2058-2064-2066-service-repair-manual/</a>
- 60. <a href="https://www.heavymachineryequipment.com/downloads/john-deere-2250-2450-2650-2650n-2850-3050-3350-3650-service-repair-manual/">https://www.heavymachineryequipment.com/downloads/john-deere-2250-2450-2650-2650n-2850-3050-3350-3650-service-repair-manual/</a>
- 61. <a href="https://www.heavymachineryequipment.com/downloads/john-deere-1350-1550-1750-1850-1850n-1950-1950n-service-repair-manual/">https://www.heavymachineryequipment.com/downloads/john-deere-1350-1550-1750-1850-1850n-1950-1950n-service-repair-manual/</a>
- 62. <a href="https://www.heavymachineryequipment.com/downloads/john-deere-322-330-332-430-lawn-garden-tractor-service-manual/">https://www.heavymachineryequipment.com/downloads/john-deere-322-330-332-430-lawn-garden-tractor-service-manual/</a>
- 63. <a href="https://www.heavymachineryequipment.com/downloads/john-deere-2040-2240-service-repair-manual/">https://www.heavymachineryequipment.com/downloads/john-deere-2040-2240-service-repair-manual/</a>

- 64. <a href="https://www.heavymachineryequipment.com/downloads/john-deere-sabre-lawn-tractor-service-repair-manual-download/">https://www.heavymachineryequipment.com/downloads/john-deere-sabre-lawn-tractor-service-repair-manual-download/</a>
- 65. <a href="https://www.heavymachineryequipment.com/downloads/john-deere-38-inch-46-inch-sabre-lawn-tractor-service-repair-manual/">https://www.heavymachineryequipment.com/downloads/john-deere-38-inch-46-inch-sabre-lawn-tractor-service-repair-manual/</a>
- 66. <a href="https://www.heavymachineryequipment.com/downloads/stihl-e140-e160-e180-service-repair-manual/">https://www.heavymachineryequipment.com/downloads/stihl-e140-e160-e180-service-repair-manual/</a>
- 67. <a href="https://www.heavymachineryequipment.com/downloads/john-deere-102-115-125-135-145-155c-190c-lawn-garden-tractor-manual/">https://www.heavymachineryequipment.com/downloads/john-deere-102-115-125-135-145-155c-190c-lawn-garden-tractor-manual/</a>
- 68. <a href="https://www.heavymachineryequipment.com/downloads/john-deere-x495-x595-lawn-garden-tractor-service-repair-manual/">https://www.heavymachineryequipment.com/downloads/john-deere-x495-x595-lawn-garden-tractor-service-repair-manual/</a>
- 69. <a href="https://www.heavymachineryequipment.com/downloads/john-deere-x465-x475-x485-x575-x585-tractor-service-repair-manual/">https://www.heavymachineryequipment.com/downloads/john-deere-x465-x475-x485-x575-x585-tractor-service-repair-manual/</a>
- 70. <a href="https://www.heavymachineryequipment.com/downloads/john-deere-lt150-lt160-lt170-lt180-lawn-tractors-service-repair-manual/">https://www.heavymachineryequipment.com/downloads/john-deere-lt150-lt160-lt170-lt180-lawn-tractors-service-repair-manual/</a>
- 71. <a href="https://www.heavymachineryequipment.com/jhon-deere/john-deere-gx355-lawn-garden-tractor-service-repair-manual/">https://www.heavymachineryequipment.com/jhon-deere/john-deere-gx355-lawn-garden-tractor-service-repair-manual/</a>
- 72. <a href="https://www.heavymachineryeq.uipment.com/jhon-deere/john-deere-gx255-gx325-gx335-gx345-garden-tractors-service-manual/">https://www.heavymachineryeq.uipment.com/jhon-deere/john-deere-gx255-gx325-gx335-gx345-garden-tractors-service-manual/</a>
- 73. <a href="https://www.heavymachineryequipment.com/jhon-deere-john-deere-l1642-l17-542-l2048-l2548-scotts-lawn-tractor-service-repair-manual/">https://www.heavymachineryequipment.com/jhon-deere-john-deere-l1642-l17-542-l2048-l2548-scotts-lawn-tractor-service-repair-manual/</a>
- 74. <a href="https://www.heavymachineryequipment.com/downloads/john-deere-14-542gs-1642hs-17-542hs-sabre-lawn-tractor-service-repair-manual/">https://www.heavymachineryequipment.com/downloads/john-deere-14-542gs-1642hs-17-542hs-sabre-lawn-tractor-service-repair-manual/</a>
- 75. <a href="https://www.heavymachineryequipment.com/downloads/john-deere-sst15-sst16-sst18-spin-steer-lawn-tractor-service-manual/">https://www.heavymachineryequipment.com/downloads/john-deere-sst15-sst16-sst18-spin-steer-lawn-tractor-service-manual/</a>
- 77. <a href="https://www.heavymachineryequipment.com/jhon-deere-john-deere-8320rt-8345rt-8370rt-8rt-rw-tractor-service-repair-manual/">https://www.heavymachineryequipment.com/jhon-deere-john-deere-8320rt-8345rt-8370rt-8rt-rw-tractor-service-repair-manual/</a>
- 78. <a href="https://www.heavymachineryequipment.com/downloads/new-holland-t6030-t6050-t6070-t6080-t6090-tractor-service-repair-manual/">https://www.heavymachineryequipment.com/downloads/new-holland-t6030-t6050-t6070-t6080-t6090-tractor-service-repair-manual/</a>
- 79. <a href="https://www.heavymachineryequipment.com/downloads/john-deere-350b-crawler-tractors-loaders-service-manual/">https://www.heavymachineryequipment.com/downloads/john-deere-350b-crawler-tractors-loaders-service-manual/</a>
- 80. <a href="https://www.heavymachineryequipment.com/downloads/john-deere-lx277aws-lx279-lx288-lawn-tractors-service-manual/">https://www.heavymachineryequipment.com/downloads/john-deere-lx277aws-lx279-lx288-lawn-tractors-service-manual/</a>